



350W RGBW LED Wash Fixture with Zoom

DATA SHEET



KEY FEATURES

350W RGBW COB LED Moving Head Wash Luminaire
RGBW Color Mixing
6° to 46° Wide Motorized Zoom Range
Variable Dimming Curves
Multiple Unit Power Linking
RDM (Remote Device Management)
Flicker Free Operation for TV and FILM

The **FUZE WASH Z350** is a single source par moving head luminaire featuring a 350W Quad Color RGBW COB LED, 6° to 46° motorized zoom, pan and tilt, RGBW color mixing, variable dimming curve and strobe effects, DMX and RDM (remote device management) protocol support, DMX and power in/out connections, LCD menu display with 7 button control panel, multiple unit power linking, flicker free operation for TV and FILM, and a multi-voltage universal auto switching power supply (110-240v).







350W RGBW LED Wash Fixture with Zoom

SPECIFICATIONS

SOURCE

350W RGBW COB LED

100,000 Hour Average LED Life*
*May vary depending on several factors including but

not limited to: Environmental Conditions, Power/ Voltage, Usage Patterns (On-Off Cycling), Control, and Dimming.

PHOTOMETRIC DATA

60,280 LUX 5,600 FC @6.6' (2m) (6° Full ON) 3,735 LUX 347 FC @6.6' (2m) (46° Full ON)

COLOR

RGBW

EFFECTS

RGBW Color Mixing 6° to 46° Beam Zoom Range Electronic Strobe, Dimming and Variable Dimming Curves

64 Color Presets and 14 Unique Color Macros Pan Angle: 540°/630°

Tilt Angle: 250°

CONTROL / CONNECTIONS

4 DMX Channel Modes (19 Total Channels)
7 Button Control Panel and LCD Menu Display
RDM (Remote Device Management)
3pin/5pin DMX and Locking Power Cable In/
Out

With Wired Digital Communication Network

SIZE / WEIGHT

Length: 16.3" (414mm) Width: 11.6" (294mm)

Vertical Height: 22.7" (578mm) Center Spacing: 18.9" (480mm)

Weight: 45 lbs. (20.4 kg)

ELECTRICAL / THERMAL

AC 110-240V - 50/60Hz 399W Max Power Consumption Multiple Unit Power Linking 5°F to 113°F (-15°C to 45°C) BTU/hr (+/- 10%) 1360.59

APPROVALS / RATINGS

CE | cETLus | IP30













350W RGBW LED Wash Fixture with Zoom

ORDERING INFORMATION

SKU (US)	SKU (EU)	DESCRIPTION
FUZ035	1236100152	Elation Fuze Wash Z350
FW350SNOOT	1237000161	Fuze Wash Z350 Snoot
TRIGGER CLAMP	1741000032	Heavy Duty Wrap Around Style Hook
AC3PDMX5PRO	N/A	5ft (1.5m) 3pin Pro DMX Cable (additional cable lengths available)
AC5PDMX5PRO	N/A	5ft (1.5m) 5pin Pro DMX Cable (additional cable lengths available)
PLC3	N/A	3ft (1m) Locking Power Link Cable
DRC350FUZE	1521000290	Quad Road Case for Fuze Wash Z350



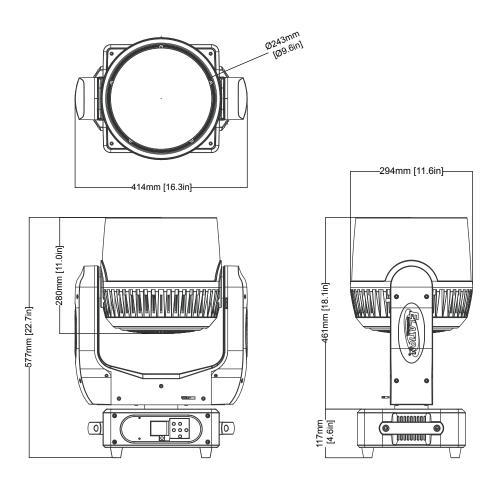


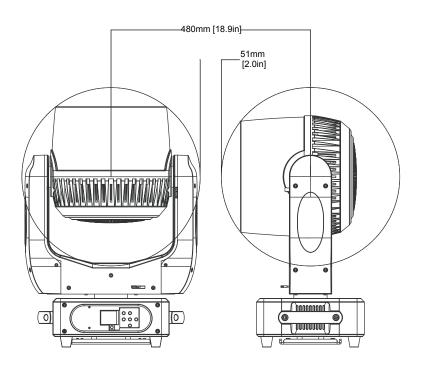




350W RGBW LED Wash Fixture with Zoom

UNIT DIMENSIONS - FIXTURE ONLY





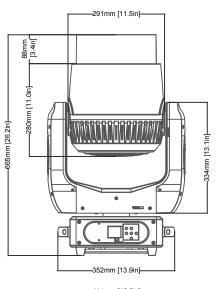


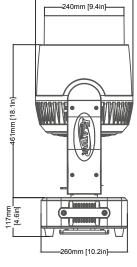




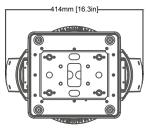
350W RGBW LED Wash Fixture with Zoom

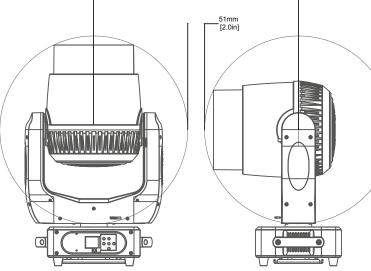
UNIT DIMENSIONS - SNOOT





293mm [11.6in]-





-618mm [24.3in]-

