KL FRESNEL 6 CW





KL FRESNEL 6CW[™] is a 150W 5,600K >97CRI Cool White LED fresnel, producing over 8,500 total lumen output. Features include manual and DMX control, 16° to 39° wide manual zoom, manual and DMX controlled dimmer and shutter, dimmer and zoom rotary dials, smooth 16-bit selectable dimming modes and curves, LED refresh rate frequency adjustment for flicker free operation for TV and FILM, removable barn doors (included), RDM (remote device management) protocol support, 3/5pin DMX and IP65 Locking Power Cable in/out connections, 4 button control panel, LCD menu display, multiple unit power linking, a universal auto switching power supply (100-240v), gel frame and rotating bar doors (included), and a 3 clamp position adjustable mounting yoke.

FEATURES

5,600K Cool White LED Fresnel Luminaire 150W Single Source LED Manual and DMX Controlled Dimming Quick Single Press Light Output for Focusing 16° - 39° Manual Zoom Including 8-Leaf Barn Doors and Gel Frame Holder Adjustable Refresh Frequency Silent Operation Variable Dimming Curves, Dim Modes and Dimming Delays Flicker Free Operation for Broadcast TV and Film RDM (Remote Device Management) 3 Clamp Position Adjustable Mounting Yoke



Specifications subject to change without notice $\ensuremath{\texttt{©Elation}}$ Professional 10/30/2020

specifications ELATION KL FRESNEL 6 CW www.elationlighting.com

PRODUCT SPECIFICATIONS

SOURCE

150W Cool White LED Engine 5,600K, 97CRI 50,000 Hour Average LED Life

**May vary depending on several factors including but not limited to:Environmental Conditions, Power/Voltage, Usage Patterns (On-Off Cycling), Control, and Dimming.

PHOTOMETRIC DATA

8,500+ Total Lumen Output 9,269 LUX 861 FC @ 9.8' (3m) (Min. Zoom) 2,334 LUX 217 FC @ 9.8' (3m) (Max. Zoom) Zoom Range 16° - 39° Beam Angle 16.1° - 38° Field Angle 39.1° - 53.9°

EFFECTS

Manual Zoom Electronic Dimmer and Strobe Variable 16-bit Dimming Modes and Curves

COLOR

5,600K Cool White LED

CONTROL / CONNECTIONS

Manual and DMX Controlled Dimmer and Shutter Dimmer and Zoom Rotary Dials (5) DMX Channel Modes (1 / 2 / 3 / 4 / 5) 4 Button Control Panel LCD Menu Display RDM (Remote Device Management) 3/5pin DMX and IP65 Locking Power Cable In/ Out With Wired Digital Communication Network

SIZE / WEIGHT

Length: 13.5" (344mm) Width: 10.75" (273mm) Vertical Height: 15.47" (393mm) Weight: 18.5 lbs. (8.4kg)

ELECTRICAL / THERMAL

AC 100-240V - 50/60Hz 180W Max Power Consumption 5°F to 113°F (-15°C to 45°C) Power Linking: 6Pcs @ 110V / 14Pcs @ 240V

INCLUDED ITEMS

Gel Frame and Rotating Barn Doors IP65 Locking Power Cable Barn Doors

APPROVALS / RATINGS

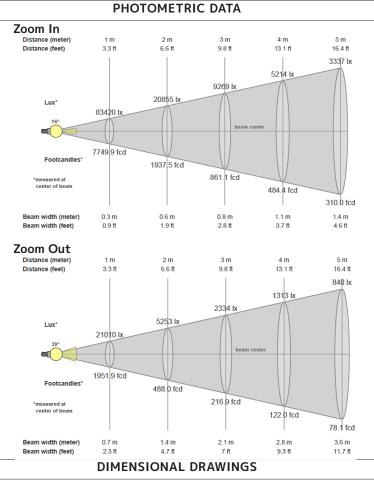
CE | cETLus | IP30

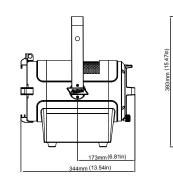
ATIOŇ

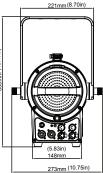
*Specifications and documentation subject to change without notice.

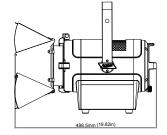
ORDERING INFORMATION

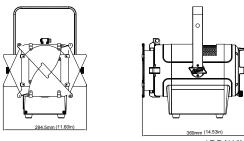
KLF060	KL Fresnel 6 CW
TRIGGER CLAMP	Heavy Duty Trigger Clamp
AC5PDMX5PRO	5 ft. (1.5m) 5pin PRO DMX Cable (Additional cable lengths available)











*DRAWINGS NOT TO SCALE

Specifications subject to change without notice ©Elation Professional 10/30/2020

Elation Professional USA | 6122 S. Eastern Ave. | Los Angeles, CA. 90040 323-582-3322 | 323-832-9142 fax | www.elationlighting.com | info@elationlighting.com

Elation Professional B.V. | Junostraat 2 | 6468 EW Kerkrade, The Netherlands g.com +31 45 546 85 66 | +31 45 546 85 96 fax | www.elationlighting.eu | info@elationlighting.eu