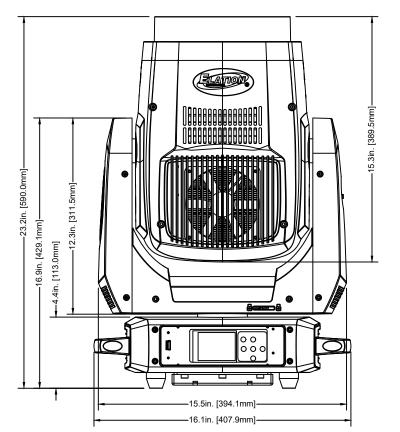
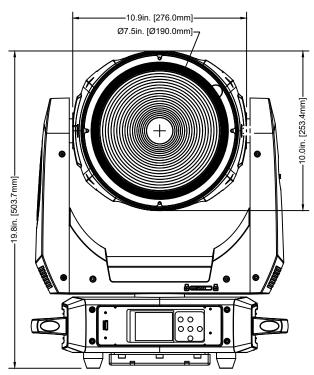
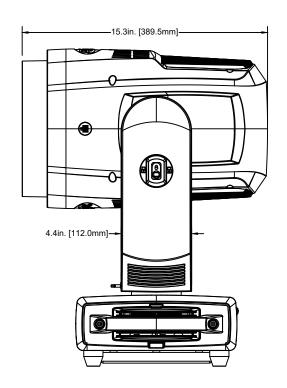
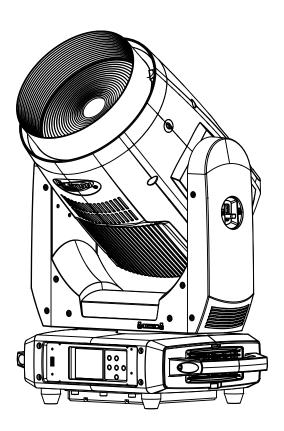
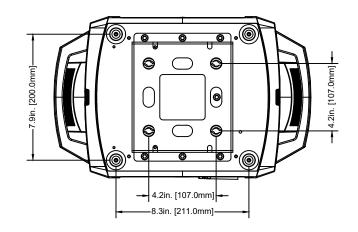
©ELATION all rights reserved. Information contained within this drawing is proprietary and confidential. Any reproduction and/or distribution of any part of this drawing without the written consent of Elation Professional is strictly prohibited. Diagrams and/or measurements herein subject to change without notice.

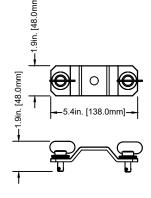














PROFESSIONAL	PROFESSIONAL PROFESSIONAL				
TITLE:				DATE:	
FUZE WASH 500 W/SNOOT				231120	
SCALE:	TOL:	.XX(.X)	.XXX(.XX)	ANGLE:	
NONE	±	-	-	-	