

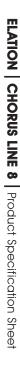
FEATURES

8 Pixel Bar Wash Luminaire with 40W 4-in-1 RGBW LEDs Motorized 4° to 40° Zoom and 220° Tilt Movement RGBW Color Mixing and Full Pixel Control 2,700K - 7,000K Linear Color Temperature Range 64 Color Presets and 14 Unique Color Macros Electronic Strobe, 16-bit Variable Dimming Curve Modes Adjustable LED Refresh Rate Frequency Adjustable LED GAMMA Brightness Flicker Free Operation for TV and FILM

DMX, RDM, Kling-Net, Art-Net Protocol Support

Specifications are subject to change without notice ©Elation Professional 01/31/19









CHORUS LINE 8™

The CHORUS LINE 8[™] is an 8 pixel bar wash luminaire featuring 40W 4-in-1 RGBW LEDs, motorized 4° to 40° zoom and 220° tilt movement, full pixel control, 2,700K - 7,000K adjustable linear color temperature, 64 color presets and 14 unique color macros, electronic strobe and 16-bit variable dimming curve modes, adjustable LED refresh rate frequency and gamma brightness for flicker free operation for TV and FILM, DMX, RDM, KlingNET and Art-NET protocol support, 5pin DMX, RJ45 ethernet, and Locking Power Cable in/out connections, 4 button LCD control panel display, dual quick-lock omega bracket rigging, and a multi-voltage universal auto switching power supply (110-240v).

Elation Professional USA | 6122 S. Eastern Ave. | Los Angeles, CA. 90040 323-582-3322 | 323-832-9142 fax | www.elationlighting.com | info@elationlighting.com

specifications | ELATION CHORUS LINE 8™ | www.elationlighting.com

SPECIFICATIONS

SOURCE

(8) 40W 4-in-1 RGBW LEDs
50,000 Hour Average LED Life*
*May vary depending on several factors including but not limited to:
Environmental Conditions, Power/Voltage, Usage Patterns (On-Off Cycling), Control and Dimming.

PHOTOMETRIC DATA

3000+ Total Output Lumens 8,702 LUX 809 FC @16.4' (5m) (4° Min Zoom) 318 LUX 21 FC @16.4' (5m) (37° Max Zoom)

EFFECTS

Motorized 4° to 40° Zoom and 220° Tilt Movement RGBW Color Mixing and Full Pixel Control 2,700K - 7000K Linear Color Temperature Range 64 Color Presets and 14 Unique Color Macros Electronic Strobe, 16-bit Variable Dimming Curve Modes



CONTROL / CONNECTIONS

3 DMX Channel Modes (46 total channels) DMX, RDM, Kling-Net, and Art-Net Protocol Support Adjustable LED Refresh Rate (900-25,000Hz) Adjustable LED Gamma Brightness (2.0, 2.2, 2.4, 2.8) 4 Button Touch Control Panel 180° Reversabel LCD Menu Display 8/16-Bit Resolution Zoom and Tilt Movement 5pin DMX In/Out RJ45 ethernet In/Out Locking Power Cable In/Out

SIZE / WEIGHT

Length: 21.28" (540.5mm) Width: 7.44" (189mm) Vertical Height: 11.46" (291mm) Weight: 25.0 lbs. (11.3 kg)

ELECTRICAL / THERMAL

AC 100-240V - 50/60Hz 359W Max Power Consumption 5°F to 113°F (-15°C to 45°C) BTU/hr (+/- 10%) 1224.19

APPROVALS / RATINGS

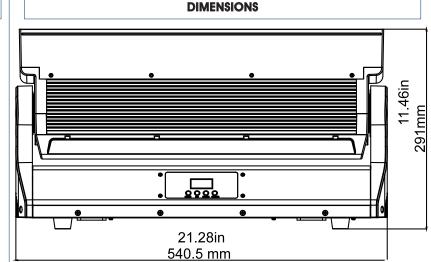


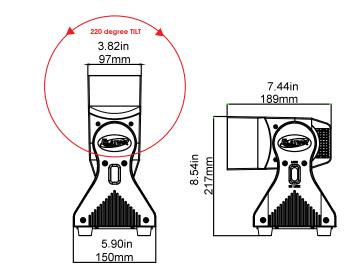


Omega Brackets (x2) Locking Power Cable

ORDERING INFORMATION

PRODUCT ORDER CODE	
CHO001	CHORUS LINE 8
OPTIONAL ACCESSORIES ORDER CODES	
DRCCL8	6-Pack Road Case for Chorus Line 8
TRIGGER CLAMP	Heavy Duty Wrap Around Hook Style Clamp
AC5PDMX5PRO	5 ft. (1.5m) 5pin PRO DMX Cable
CAT6PRO5	5' (1.5m) CAT6 Ethernet Cable
NEU088	3' (1m) Power Locking Link Cable
	Additional cable lengths available









Specifications are subject to change without notice ©Elation Professional 01/31/19 Elation Professional USA | 6122 S. Eastern Ave. | Los Angeles, CA. 90040

323-582-3322 | 323-832-9142 fax | www.elationlighting.com | info@elationlighting.com

Elation Professional B.V. | Junostraat 2 | 6468 EW Kerkrade, The Netherlands +31 45 546 85 66 | +31 45 546 85 96 fax | www.elationlighting.eu | info@elationlighting.eu